

Demographic and Income Profile

Franklin township, OH Franklin township, OH (3916528490) Geography: County Subdivision Warren County GIS Department

Summary	Ce	nsus 2010		2016		
Population		30,312		31,288		
Households		11,752		12,172		
Families		8,491		8,662		
Average Household Size		2.56		2.55		
Owner Occupied Housing Units		8,306		8,171		
Renter Occupied Housing Units		3,446		4,001		
Median Age		38.9		40.3		
Trends: 2016 - 2021 Annual Rate		Area		State		Na
Population		0.71%		0.24%		
Households		0.72%		0.30%		
Families		0.58%		0.15%		
Owner HHs		0.71%		0.24%		
Median Household Income		2.03%		2.30%		
riculari riouscriola Income		2.05 /0	20	2.50 %	20	021
Hausahalda bu Tusama						
Households by Income			Number	Percent	Number	
<\$15,000 *15,000 *15,000			1,392	11.4%	1,495	
\$15,000 - \$24,999			1,167	9.6%	1,131	
\$25,000 - \$34,999			1,400	11.5%	1,464	
\$35,000 - \$49,999			1,767	14.5%	1,085	
\$50,000 - \$74,999			2,719	22.3%	2,786	
\$75,000 - \$99,999			1,673	13.7%	2,053	
\$100,000 - \$149,999			1,568	12.9%	2,002	
\$150,000 - \$199,999			265	2.2%	339	
\$200,000+			220	1.8%	262	
Median Household Income			452.160		457.670	
			\$52,169		\$57,679	
Average Household Income			\$62,875		\$69,258	
Per Capita Income			\$24,591		\$27,090	
Denvilation by Ana	Census 20			016		021
Population by Age	Number	Percent	Number	Percent	Number	
0 - 4	2,053	6.8%	2,008	6.4%	1,990	
5 - 9	2,039	6.7%	2,042	6.5%	2,075	
10 - 14	2,097	6.9%	2,094	6.7%	2,215	
15 - 19	1,933	6.4%	1,888	6.0%	2,018	
20 - 24	1,675	5.5%	1,741	5.6%	1,639	
25 - 34	3,718	12.3%	3,779	12.1%	3,737	
35 - 44	4,115	13.6%	4,066	13.0%	4,070	
45 - 54	4,518	14.9%	4,278	13.7%	4,280	
55 - 64	3,862	12.7%	4,228	13.5%	4,366	
65 - 74	2,480	8.2%	3,050	9.7%	3,578	
75 - 84	1,396	4.6%	1,602	5.1%	1,832	
85+	426	1.4%	514	1.6%	607	
	Census 20			016	20	021
Race and Ethnicity	Number	Percent	Number	Percent	Number	
White Alone	29,085	96.0%	29,752	95.1%	30,548	
Black Alone	493	1.6%	586	1.9%	695	
American Indian Alone	56	0.2%	64	0.2%	70	
Asian Alone	159	0.5%	239	0.8%	308	
Pacific Islander Alone		0.0%		0.0%		
	0		0		0	
Some Other Race Alone	112	0.4%	142	0.5%	172	
Two or More Races	407	1.3%	504	1.6%	616	
Hispanic Origin (Any Race)	419	1.4%	537	1.7%	656	
	110	2	55,		000	

February 16, 2017

©2016 Esri Page 1 of 2

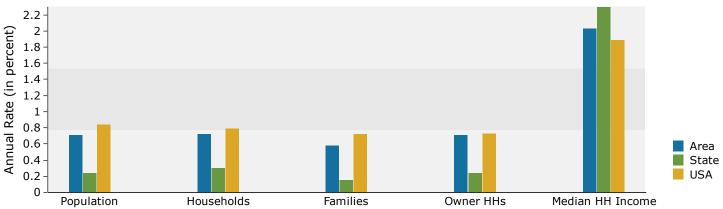
Source: U.S. Census Bureau, Census 2010 Summary File 1. Esri forecasts for 2016 and 2021.



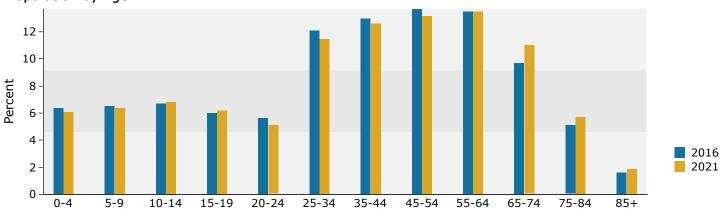
Demographic and Income Profile

Franklin township, OH Franklin township, OH (3916528490) Geography: County Subdivision Warren County GIS Department

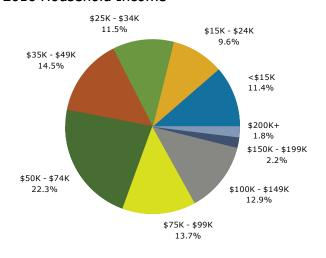




Population by Age



2016 Household Income



2016 Population by Race



2016 Percent Hispanic Origin: 1.7%

Source: U.S. Census Bureau, Census 2010 Summary File 1. Esri forecasts for 2016 and 2021.

©2016 Esri Page 2 of 2