

Demographic and Income Profile

Hamilton township, OH Hamilton township, OH (3916533068) Geography: County Subdivision Warren County GIS Department

Summary	Cer	ısus 2010		2016		:
Population		23,556		26,069		28
Households		8,508		9,397		10
Families		6,764		7,381		
Average Household Size		2.77		2.77		
Owner Occupied Housing Units		7,750		8,412		ġ
Renter Occupied Housing Units		758		985		
Median Age		35.5		36.5		
Trends: 2016 - 2021 Annual Rate		Area		State		Nat
Population		1.49%		0.24%		0
Households		1.50%		0.30%		0
Families		1.38%		0.15%		0
Owner HHs		1.43%		0.24%		0
Median Household Income		1.29%		2.30%		1
			20)16	20)21
Households by Income			Number	Percent	Number	Pe
<\$15,000			353	3.8%	322	
\$15,000 - \$24,999			529	5.6%	448	
\$25,000 - \$34,999			400	4.3%	351	
\$35,000 - \$3 4 ,999 \$35,000 - \$49,999			930	9.9%	442	
\$50,000 - \$74,999			2,161	23.0%	2,777	2
\$75,000 - \$74,999 \$75,000 - \$99,999			1,253	13.3%	1,461	1
\$100,000 - \$39,999			1,758	18.7%	1,889	1
\$150,000 - \$149,999 \$150,000 - \$199,999			939	10.0%	1,189	1
\$200,000 + \$199,999 \$200,000+			1,074	11.4%	1,189	1
Ψ200,000 Ι			1,074	11.7/0	1,241	1
Median Household Income			\$80,211		\$85,527	
Average Household Income			\$108,313		\$117,429	
Per Capita Income			\$39,102		\$42,386	
	Census 20	10		016		21
Population by Age	Number	Percent	Number	Percent	Number	Pe
0 - 4	2,196	9.3%	2,216	8.5%	2,274	
5 - 9	2,230	9.5%	2,456	9.4%	2,420	
10 - 14	1,701	7.2%	2,397	9.2%	2,634	
15 - 19	1,149	4.9%	1,540	5.9%	2,136	
20 - 24	744	3.2%	928	3.6%	997	
25 - 34	3,547	15.1%	2,797	10.7%	2,412	
35 - 44	3,937	16.7%	4,546	17.4%	4,710	1
45 - 54	3,200	13.6%	3,375	12.9%	3,937	1
55 - 64	2,605	11.1%	2,834	10.9%	2,858	1
65 - 74	1,516	6.4%	1,947	7.5%	2,268	
75 - 84	601	2.6%	818	3.1%	1,142	
85+	130	0.6%	216	0.8%	284	
331						121
Race and Ethnicity	Census 2010 Number Percent		2016		2021	
•	Number	Percent	Number	Percent	Number	Pe
White Alone	22,320	94.8%	24,395	93.6%	25,927	9
Black Alone	455	1.9%	593	2.3%	738	
American Indian Alone	30	0.1%	38	0.1%	45	
Asian Alone	305	1.3%	461	1.8%	623	
Pacific Islander Alone	7	0.0%	7	0.0%	8	
	106	0.4%	143	0.5%	177	
Some Other Race Alone			433	1.7%	556	
	333	1.4%	.55			
Some Other Race Alone	333 458	1.4%	647	2.5%	821	

February 16, 2017

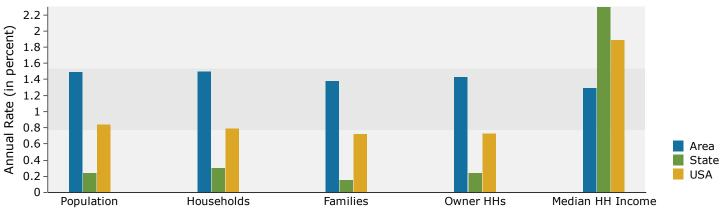
©2016 Esri Page 1 of 2



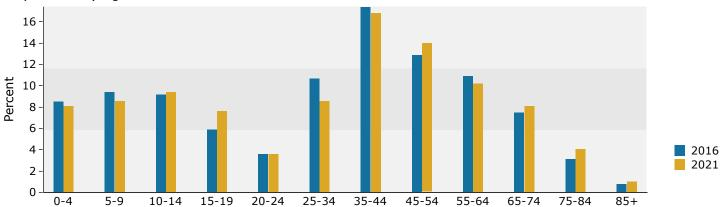
Demographic and Income Profile

Hamilton township, OH Hamilton township, OH (3916533068) Geography: County Subdivision Warren County GIS Department

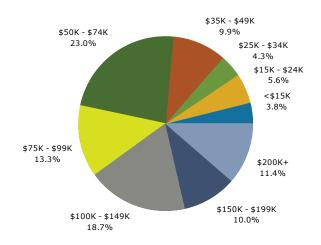




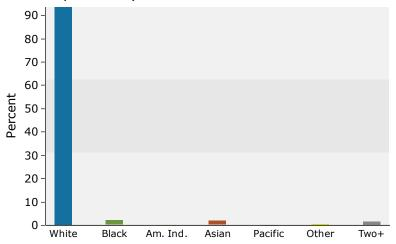
Population by Age



2016 Household Income



2016 Population by Race



2016 Percent Hispanic Origin: 2.5%

Source: U.S. Census Bureau, Census 2010 Summary File 1. Esri forecasts for 2016 and 2021.

©2016 Esri Page 2 of 2