

Demographic and Income Profile

Springboro City, OH Springboro City, OH (3974076) Geography: Place Warren County GIS Department

Summary	Cei	nsus 2010		2016		2021	
Population		17,409		18,508		19,613	
Households		5,996		6,367		6,747	
Families		4,871		5,122		5,403	
Average Household Size		2.89		2.89		2.89	
Owner Occupied Housing Units		5,141		5,417		5,731	
Renter Occupied Housing Units		855		950		1,016	
Median Age		36.4		37.5		37.8	
Trends: 2016 - 2021 Annual Rate		Area		State		National	
Population		1.17%		0.24%		0.84%	
Households		1.17%		0.30%		0.79%	
Families		1.07%		0.15%		0.72%	
Owner HHs		1.13%		0.24%		0.73%	
Median Household Income		2.04%		2.30%		1.89%	
			2016		2021		
Households by Income			Number	Percent	Number	Percent	
<\$15,000			212	3.3%	203	3.0%	
\$15,000 - \$24,999			230	3.6%	210	3.1%	
\$25,000 - \$34,999			349	5.5%	306	4.5%	
\$35,000 - \$49,999			503	7.9%	230	3.4%	
\$50,000 - \$74,999			1,154	18.1%	1,177	17.4%	
\$75,000 - \$99,999			939	14.7%	1,043	15.5%	
\$100,000 - \$149,999			1,580	24.8%	1,908	28.3%	
\$150,000 - \$199,999			752	11.8%	946	14.0%	
\$200,000+			648	10.2%	725	10.7%	
Median Household Income			\$93,297		\$103,190		
Average Household Income			\$111,711		\$122,173		
Per Capita Income			\$39,053		\$42,700		
	Census 2010		2016		2021		
Population by Age	Number	Percent	Number	Percent	Number	Percent	
0 - 4	1,356	7.8%	1,347	7.3%	1,401	7.1%	
5 - 9	1,754	10.1%	1,679	9.1%	1,586	8.1%	
10 - 14	1,656	9.5%	1,639	8.9%	1,695	8.6%	
15 - 19	1,149	6.6%	1,191	6.4%	1,370	7.0%	
20 - 24	565	3.2%	704	3.8%	753	3.8%	
25 - 34	1,818	10.4%	1,956	10.6%	2,131	10.9%	
35 - 44	3,134	18.0%	3,049	16.5%	3,122	15.9%	
45 - 54	2,602	14.9%	2,632	14.2%	2,716	13.8%	
55 - 64	1,748	10.0%	2,105	11.4%	2,193	11.2%	
65 - 74	1,001	5.7%	1,432	7.7%	1,663	8.5%	
75 - 84	474	2.7%	586	3.2%	763	3.9%	
85+	152	0.9%	192	1.0%	220	1.1%	
		Census 2010			2016 2021		
Race and Ethnicity	Number	Percent	Number	Percent	Number	Percent	
White Alone	16,041	92.1%	16,773	90.6%	17,407	88.8%	
Black Alone	398	2.3%	478	2.6%	581	3.0%	
American Indian Alone	19	0.1%	21	0.1%	22	0.1%	
Asian Alone	598	3.4%	785	4.2%	1,036	5.3%	
Pacific Islander Alone	1	0.0%	1	0.0%	1	0.0%	
Some Other Race Alone	64	0.4%	94	0.5%	116	0.6%	
Two or More Races	288	1.7%	357	1.9%	450	2.3%	
	200	1.00/		2.204	504	2 70/	
Hispanic Origin (Any Race)	308	1.8%	417	2.3%	531	2.7%	
Data Note: Income is expressed in current dollars.							

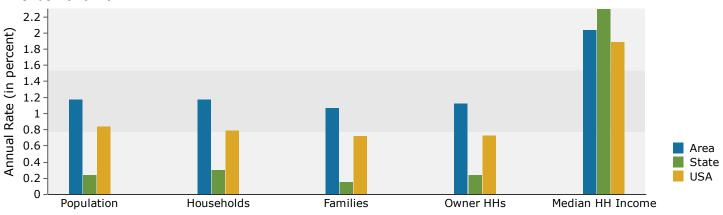
Source: U.S. Census Bureau, Census 2010 Summary File 1. Esri forecasts for 2016 and 2021.

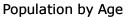


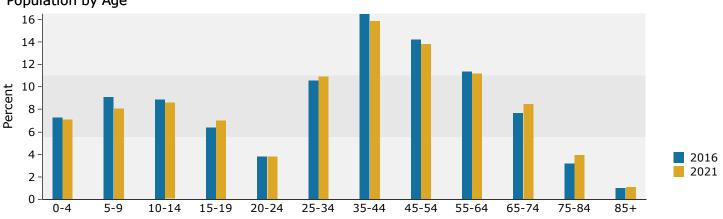
Demographic and Income Profile

Springboro City, OH Springboro City, OH (3974076) Geography: Place Warren County GIS Department

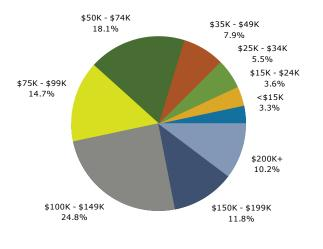




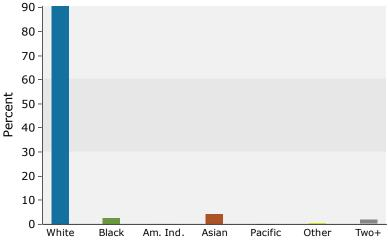




2016 Household Income



2016 Population by Race



2016 Percent Hispanic Origin: 2.3%